



Content

Key facts

Portfolio

- Geographical spread of the logistics portfolio
- · Geographical spread of the office portfolio
- Evolution fair value
- Final expiry dates
- Average remaining duration lease agreements
- Evolution occupancy rate

Growth & investment strategy

Genk Green Logistics

Beyond real estate

Turnkey solutions

- Services
- Sustainability and innovation
- Greenhouse

Financials

- Income statement: EPRA results
- Evolution of earnings and dividends
- Contractual rent
- Financial KPI's
- Financial structure as at 30 June 2018

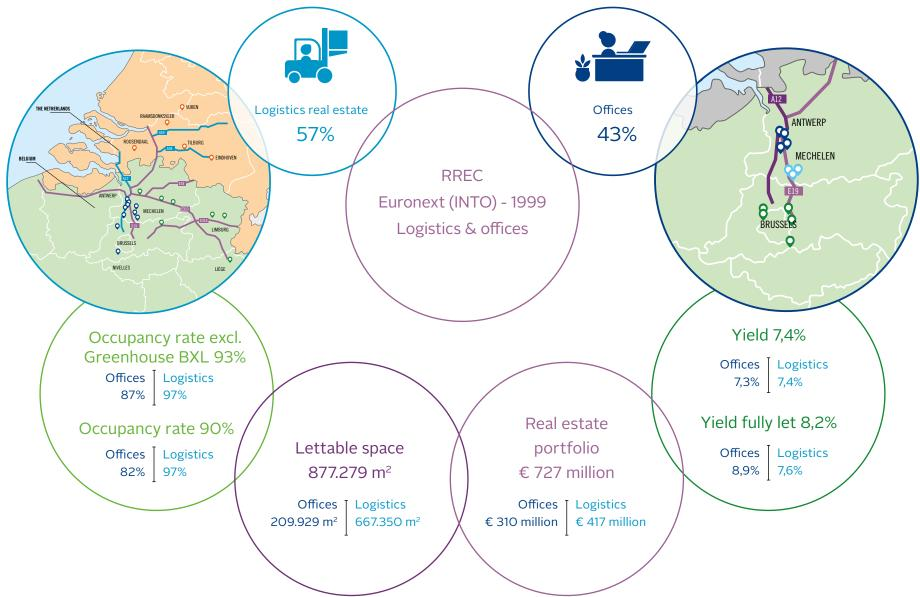
Shareholders

Appendix

- Team
- Corporate history and milestones
- Property list
- A selection of prime clients



Key facts



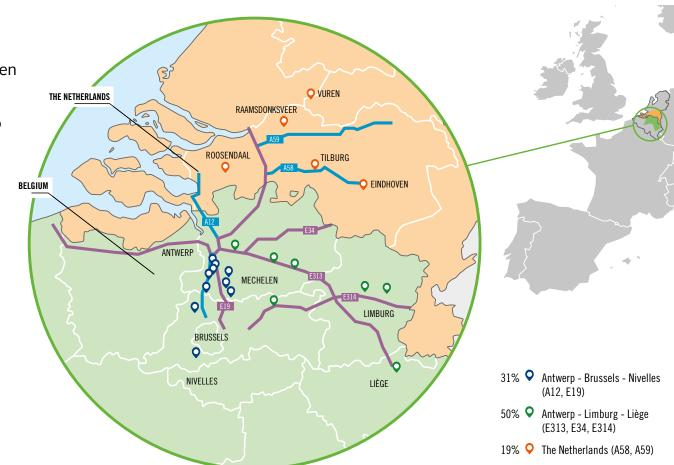
Portfolio

Geographical spread of the logistics portfolio

In Belgium focus on two major logistics axes:

- Antwerp Brussels Nivelles (E19 and A12)
- Antwerp Limburg Liège (E313)
 In the Netherlands focus on axes:
- Moerdijk 's Hertogenbosch Nijmegen (A59)
- Bergen-op-Zoom Eindhoven Venlo (A58)

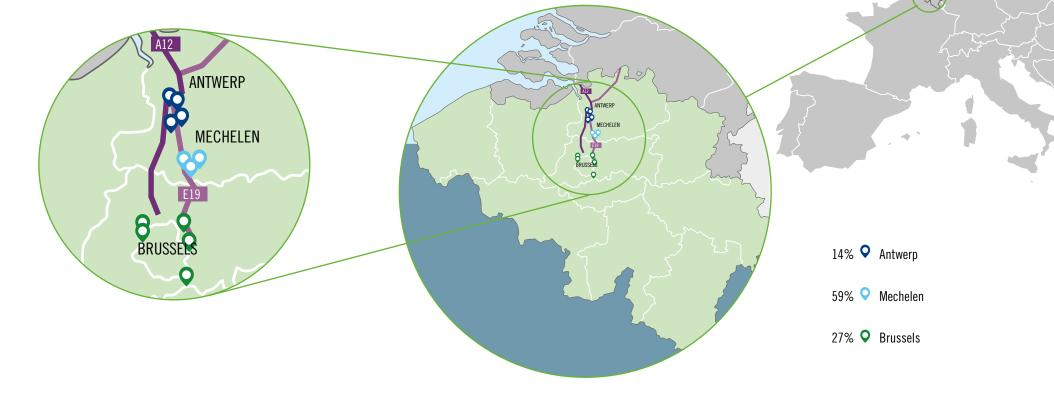
Geographical scope, 150 km around Antwerp (Belgium, the Netherlands and Germany)



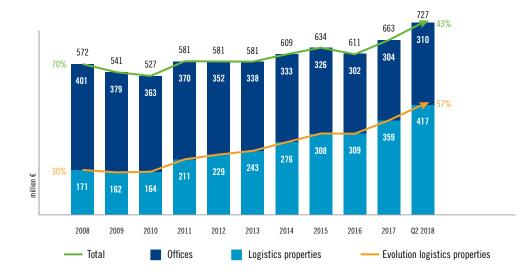
Percentages based on fair value of investment properties as at 30 June 2018

Portfolio Geographical spread of the office portfolio

Strategic focus on axis Antwerp - Mechelen - Brussels with important share E19: 59%



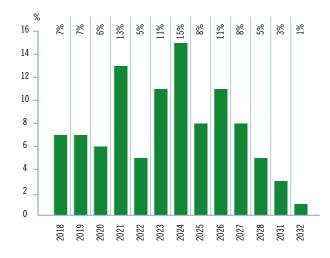
Portfolio Evolution fair value





Portfolio Final expiry dates

- Final expiry dates well spread over the coming years
- 7% of rental contracts has a final expiry date in 2018
 - 2% in office portfolio
 - 5% in logistics real estate
- 7% of rental contracts has a final expiry date in 2019
- 6% of rental contracts has a final expiry date in 2020
- 80% of rental contracts has a final expiry date after 2020

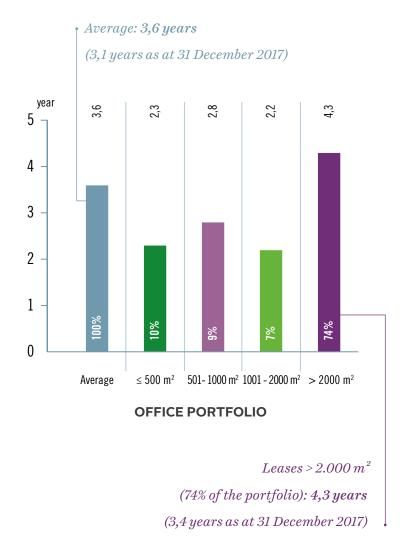


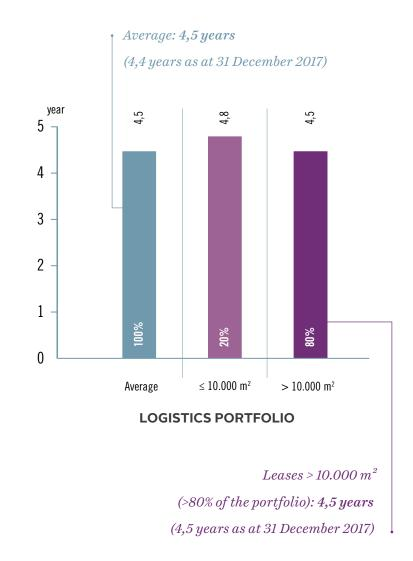
Figures as at 30 June 2018



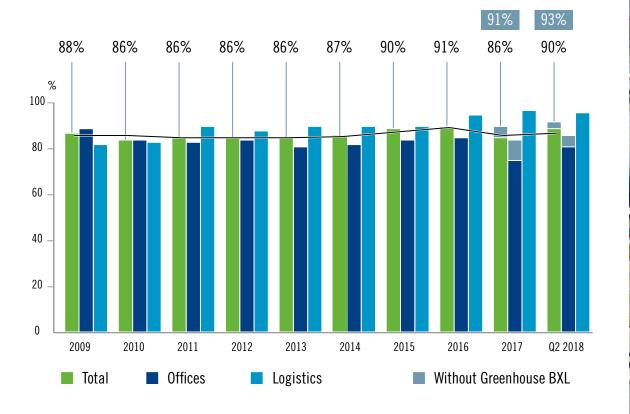
Portfolio

Average remaining duration lease agreements





Portfolio Evolution occupancy rate



Figures as at 30 June 2018



Growth & investment strategy

March 2016 - announcement growth strategy

- From € 600 million to € 800 million in 3 years
- Divestment and reorientation office portfolio
- Growth in logistics portfolio
- Ratio 60% logistics and 40% offices
- Gross dividend minimum € 1,40 per share

Logistics - focus on:

- Investing in modern clustered logistics sites
- Multimodal accessibility
- Maximising the synergy benefits for customers and Intervest alike
- Clustering of locations
- · Service oriented and flexible approach to clients

Offices - focus on:

- Inspiring multi-tenant offices
- Easily accessible locations in the greater metropolitan areas of Flanders
- · Buildings where working and experience go hand in hand
- · Service oriented and flexible approach to clients



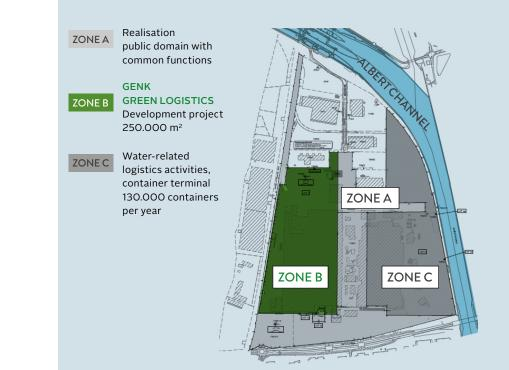
Important activities till 2018 Overview

- Fair value: € 727 million as at 30 June 2018
- Expansion logistics in the Netherlands: Roosendaal, Vuren, Eindhoven and Raamsdonksveer
- 'Genk Green Logistics' development potential of over 250.000 m²
- **Divestments** last 5 years: € 46 million
- Aquisitions and investments last 5 years: € 199 million
- Greenhouse Antwerp, BXL, Mechelen
- What's next?



Genk Green Logistics New construction potential

- Genk Green Logistics, a cooperation of Intervest and Group Machiels will work together with MG Real Estate and DEME Environmental Contractors for redevelopement zone B former Ford site Genk
- Genk Green Logistics, founded before notary as at 30 August 2018, will be structured as an institutional regulated real estate company (iRREC): approval received from FSMA on 26 July 2018 Execution of the notarial deed: third quarter of 2018 (€ 3 million)
- State-of-the-art logistics complex 250.000 m²
- Strategically located, large scale and trimodal access
- Fully new development in five years
- In the course of 2019 and 2020, Genk Green
 Logistics will pay its contribution to the demolition, re-mediation and infrastructure works in phases, based on the progress of the works (€ 12 million)
- Clear focus on e-commerce, also open to other logistics needs or smart manufacturing industry





Beyond real estate

Turnkey solutions

- Based on clients needs
- Ideal 'design' and budget
- Execution and follow up of the works
- A single point of contact
- Savings
- Deadline with guarantee

"The constructive relationship with Intervest made us decide to expand and to extend the agreement within the framework of our growth. Intervest's professional approach to the expansion has provided significant added value."

> Carl Van Himbeeck, General Manager Cochlear Technology Centre Belgium Mechelen Campus



Beyond real estate Services









Access 24/7 Greenhouse Flex GOLD members

Printing and copying facilities



number

Assigned telephone



Parcel service



Meeting rooms



Coffee



Ironing service



Postal

services

electrical cars



Seminar facilities

SSS

Catering

Charging station



Shuttle service



Restaurant

Rental cars



Reception services





Showers



Handyman service



Beyond real estate Sustainability and innovation

- BREEAM certification of buildings
- Continued installation of energy monitoring systems
- Voka Charter of *Duurzaam Ondernemen* based on UN goals
- Member of Flux50: Flemish cluster of various private and public players working on projects in sustainable energy domain







Beyond real estate Greenhouse

- Tailor-made offices with bespoke look and feel
- Serviced offices, all included
- Coworking hub for flex-workers and office nomads
- Service oriented and comfortable rooms for meetings and events
- 3 locations along axes Antwerp, Mechelen and Brussels

www.greenhouse-offices.be/en







Greenhouse Mechelen

ielen Green

Greenhouse BXL



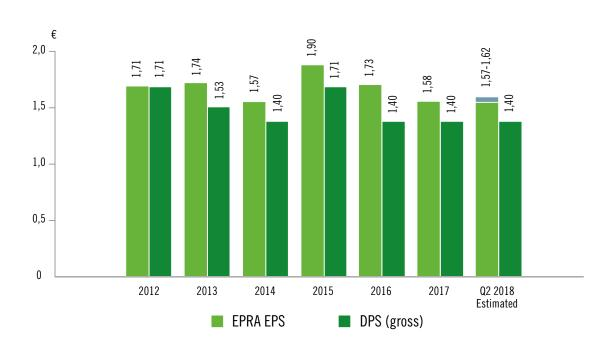
Financials Income statement: EPRA results

- **Rental income** increased by 9%: mainly from investments in the logistics segment during 2017
- More property charges: due to the expansion of the acquisition team and reinforcing the logistics team
- Slightly increased general costs: expanded staff and higher advisory costs within the scope of company's growth
- Increase financial result: as a result of the growing real estate portfolio

in thousands €	30.06.2018 6 months	30.06.2017 6 months
Net rental income	22.901	21.042
Property management costs and income	524	520
Property charges	-3.566	-3.331
General costs and other operating income and costs	-1.651	-1.587
OPERATING RESULT BEFORE RESULT ON PORTFOLIO	18.208	16.644
Financial result (excl. changes in fair value)	-3.807	-3.537
Taxes	-70	-20
EPRA EARNINGS	14.331	13.087
Number of shares	18.510.303	17.040.738
EPRA EARNINGS PER SHARE	0,77	0,77

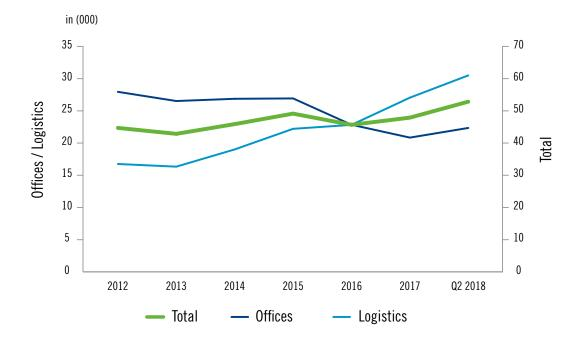
Financials

Evolution of earnings and dividends





Financials Contractual rent



Figures as at 30 June 2018




Financials Financial KPI's

Data per share	30.06.2018	31.12.2017	30.06.2017
Number of dividend-entitled shares	18.891.443	17.740.407	17.740.407
Net value (fair value) (€)	19,36	19,52	18,78
Net asset value EPRA (€)	19,48	19,62	18,90
Market capitalisation (€ million)	409	414	397
Share price on closing date (€)	21,65	22,49	22,40
Premium to net value (fair value) (%)	12%	15%	19%

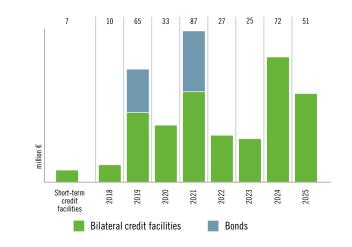
Financials

Financial structure as at 30 June 2018

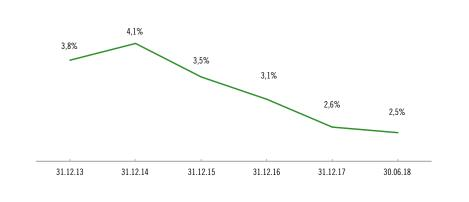


Financials Financial KPI's

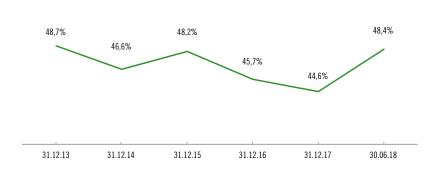
Debt maturities



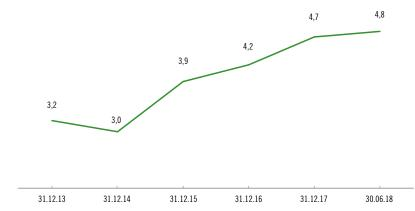
Evolution average cost of debt



Evolution debt ratio







Figures as at 30 June 2018

Shareholders

Name	Number of shares	Date transparancy notifications	%
FPIM/SFPI (including Belfius Group)	1.788.821	24/Aug/16	9,47%
Allianz	1.258.474	19/Feb/16	6,66%
Foyer Finance S.A.	678.235	22/Aug/17	3,59%
De Eik nv	665.217	22/Dec/17	3,52%
Patronale Life	623.584	11/May/17	3,30%
Other shareholders under the statutory threshold	13.877.112		73,46%
TOTAL	18.891.443		100%

Free float	Share turnover velocity
84%	14,9%

Figures as at 30 June 2018



"It was a particularly smooth transition from the co-working space to a permanent office, all the while retaining flexibility, service provision and broad support."

> Gerry Appeltants - Managing Director BeLuxe Mechelen Campus - Plat4mation

CO-WORKING, SERVICED OFFICES



"Converting a limited surface area into a pleasant, unconventional coffee spot: mission accomplished."

> NATHALIE RIGOUTS - IT MANAGER BUSINESS INTELLIGENCE LOCATION LEADER MECHELEN MECHELEN CAMPUS - BOREALIS

TURNKEY SOLUTION

THANK YOU





APPENDIX





The Intervest team

Self-managed - 40 employees - Antwerp based





Management committee -

Jean-Paul Sols bvba

Chief executive officer and chairman of the management committee Inge Tas Chief financial officer



Marco Hengst

Chief investment officer, head of logistics

 ${\it Professional}\ and\ entrepreneurial$

 $Motivated \ and \ enthousiastic$

Genuine and respectful

Together and in team



Jean-Pierre Blumberg Chairman, independent director

Senior partner Linklaters LLP and Corporate and M&A Practice Group Prof. Auditing and Financial Accounting, KU Leuven

Marleen Willekens

Independent director

Board of directors



Chris Peeters Independent director

Prof. Public Policy, Transport Economy and Logistics, University of Antwerp



Jacqueline de Rijk - Heeren Independent director

Director of Europaband, Euroroute Holdings and Euroroute Investment



Director

nd, Ceo and co-founder nd Spark Real Estate



Gunther Gielen Director

Managing Director of Belfius Insurance Invest

27

Corporate history and milestones

Acquisitions, investments and divestments

9

- **■** 1996
 - Foundation

1999

• Atlas Park and Airway Park, office Buildings in the Brussels periphery

2001

• Antwerp, Mechelen (including Mechelen Business Tower) and the Brussels periphery (including Woluwe Garden)

2002

- Logistics portfolio containing 18 properties
- Office buildings in the Brussels periphery and at Mechelen Campus (phase 1)
- Logistics sites in Puurs and Merchtem

₽ 2005

• Office buildings at Mechelen Campus (phase 2)

2007

- Office buildings at Mechelen Campus (phase 3)
- Office building Exiten in the Brussels periphery
- Divestment of 6 office buildings (such as Atlas Park and Airway Park)
- Logistics site Herentals Logistics 1

2008

-

• Logistics site Herentals Logistics 2

2010

Sale of office buildings in Ghent

2012

- Partial redevelopment of Wilrijk 1 into Peugeot showroom
- Second logistics site in Oevel
- Opening of 1st RE:flex at Mechelen Campus

2013

- Construction of a new adjoining building that connects existing logistics sites in Oevel
- Divestment of semi-industrial building in Kortenberg

2014

-

- Logistics site in Opglabbeek
- Divestment of semi-industrial building in Meer

2011

- Logistics sites in Huizingen, Oevel and Houthalen
- Construction of development
 project at Herentals Logistics 2
- Divestment of semi-industrial building in Eigenlo in Sint-Niklaas
- Name change, addition: "& Warehouses"

2015

-

-

- Logistics site in Liège
- Divestment of semi-industrial building in Duffel

2016

- Opening of Greenhouse Antwerp, with 2nd RE:flex
- Divestment of 5 non-strategic properties in the Brussels periphery
- Generaal de Wittelaan 11C, Intercity Business Park

2017

-

-

- Logistics sites in Oevel, Aarschot and Zellik.
- New construction logistics development in Herentals 3
- Logistics sites in Tilburg and Raamsdonksveer, the Netherlands

2018

- Site for development of logistics project in Roosendaal, the Netherlands
- Built-to-suit project in Vuren for The Medical Export Group, fourth site in the Netherlands
- Second logistics site in Raamsdonksveer and strategic position at Eindhoven airport
- Logistics development project Genk Green Logistics



Herentals Logistics 1

Atealaan 34b 2200 Herentals

17.345 m² Occupancy rate: 91% Key tenants: Nike Europe, Yusen Logistics, Engie (Cofily Services)



Herentals Logistics 2

Atealaan 34c 2200 Herentals

50.912 m² Occupancy rate: 100% Key tenant: Nike Europe



Herentals Logistics 3

Atealaan 34b 2200 Herentals

12.123 m² Occupancy rate: 100% Key tenant: Schrauwen Sanitair en Verwarming



Liège

Première Avenue 32 4040 Liège

57.779 m² Occupancy rate: 100% Key tenants: Vincent Logistics, CooperVision, Parker Legris



Europark 1026 3530 Houthalen 26.996 m²

Houthalen

Occupancy rate: 100% Key tenant: Neovia Logistics



Oevel 2

Nijverheidsstraat 9a - 11 2260 Oevel

33.955 m² Occupancy rate: 100% Key tenants: Seal For Life Industries, DSV

Figures to date



Oevel 1

Nijverheidsstraat 9 2260 Oevel

12.159 m² Occupancy rate: 100% Key tenants: Estée Lauder, DSV



Opglabbeek

Weg naar Zwartberg 231 3660 Opglabbeek

77.718 m² Occupancy rate: 99% Key tenants: Medtronic, DHL, LDM, Scania



Wommelgem

Koralenhoeve 25 2160 Wommelgem

24.181 m² Occupancy rate: 100% Key tenant: PGZ Retail Concept





Dijkstraat 1A 2630 Aartselaar

9.866 m² Occupancy rate: 100% Key tenant: Party Rent

Boom Krekelenberg

Industrieweg 18 2850 Boom

24.871 m² Occupancy rate: 24% Key tenant: Iron Mountain

Duffel

Stocletlaan 23 2570 Duffel

23.386 m² Occupancy rate: 100% Key tenants: Iron Mountain Belgium, Sofidel Benelux



Mechelen 1

Oude Baan 12 2800 Mechelen

15.341 m² Occupancy rate: 71% Key tenants: DHL Freight, DGL Global Forwarding



Puurs

Koning Leopoldlaan 5 2870 Puurs

43.534 m² Occupancy rate: 74% Key tenants: Fiege, Delhaize



Mechelen 2

Dellingstraat 57 2800 Mechelen

5.969 m² Occupancy rate: 100% Key tenants: ThyssenKrupp, Building Plastics



Wilrijk 1

Boomsesteenweg 801 - 803 2610 Wilrijk

5.364 m² Occupancy rate: 100% Key tenant: Peugot



Schelle

Molenberglei 8 2627 Schelle

8.317 m² Occupancy rate: 91% Key tenant: Rogue Benelux

Wilrijk 2

Geleegweg 1 - 7 2610 Wilrijk

24.521 m² Occupancy rate: 100% Key tenants: Toyota Material Handling, Ikea

Figures to date



Aarschot

Nieuwlandlaan 321 3200 Aarschot

14.601 m² Occupancy rate: 100% Key tenants: BPost, Farmac



Merchtem

Preenakker 20 1785 Merchtem

8.076 m² Occupancy rate: 100% Key tenant: Zeb



Zellik

Brusselsesteenweg 464 1731 Zellik

26.637 m² Occupancy rate: 100% Key tenants: NedCargo, Facq



Oevel 3

Nijverheidsstraat 8 2260 Oevel

11.287 m² Occupancy rate: 100% Key tenant: Vos Logistics



Huizingen

Gustave Demeurslaan 69-71 1654 Huizingen

17.548 m² Occupancy rate: 100% Key tenant: Pharma Logistics

Property list Logistics properties - the Netherlands



Raamsdonksveer 1

Zalmweg 37 4941 SH Raamsdonksveer

20.528 m² Occupancy rate: 100% Key tenant: Leen Bakker



Raamsdonksveer 2

Zalmweg 41 4941 SH Raamsdonksveer

38.573 m² Occupancy rate: 100% Key tenant: Welzorg



Tilburg

Kronosstraat 2 5048 CE Tilburg

13.308 m² Occupancy rate: 100% Key tenant: Dutch Bakery





Flight Forum 1800-1950 5657 EZ Eindhoven

28.695 m² Occupancy rate: 100% Key tenant: ASML



Vuren

Azewijnseweg Hooglandseweg 4214 KT Vuren

13.760 m² Occupancy rate: 100% Key tenant: The Medical Export Group

Property list Offices



Intercity Business Park

Generaal De Wittelaan 9 - 21 2800 Mechelen

53.483 m² Occupancy rate: 85% Key tenants: a.o. Biocartis, SGS Belgium, Galápagos





Blarenberglaan 2C 2800 Mechelen

13.574 m² Occupancy rate: 82% Key tenant: Enterprise services Belgium (Hewlett-Packard)



Greenhouse BXL

Berkenlaan 8b en 8a 1831 Diegem

20.156 m² Occupancy rate: 52% Final negotiations included: 80% Key tenants: Cazimir, Goodyear, Konica Minolta, Essity



Mechelen Business Tower



Mechelen Campus

Schaliënhoevedreef 20 A - J en T 2800 Mechelen

58.147 m² Occupancy rate: 86%

Key tenants: a.o. Viabuild, Borealis, Polymers, Cochlear, Endemol België, Imperial Tobacco Belgium, Basic-Fit, Galapagos, On Semiconductor Belgium, Jansens Group, MC Square



Inter Access Park

Pontbeekstraat 2 & 4 1700 Dilbeek (Groot-Bijgaarden)

6.391 m²

Occupancy rate: 95%

Key tenants: Amplifon, Edwards Lifesciences, Mitiska, ING, Allegion, Systech, Commercial Finance Group, KBC Bank, Rooryck & Co

Park Rozendal

Terhulpsesteenweg 6A 1560 Hoeilaart

2.830 m² Occupancy rate: 85% Key tenants: Mylan, Sysmex

Property list Offices



Woluwe Garden

Woluwedal 18-22 1932 Sint-Stevens-Woluwe

23.681 m² Occupancy rate: 100% Key tenants: PwC



Gateway House

Brusselstraat 59 / Montignystraat 80 2018 Antwerp

Key tenants: Givi Group, LeasePlan Fleet Management, Nationale Borg Maatschappij, CWT Belgium, VTG,

11.171 m² Occupancy rate: 59% Key tenants: Kuwait Petroleum, DLA Piper

Greenhouse Antwerp

Uitbreidingstraat 66 2600 Berchem



Exiten

Zuiderlaan 91 1731 Zellik

3.628 m² Occupancy rate: 100% Key tenants: Gras Savoye Belgium, Rexel Belgium, IFM Electronic Belgium



De Arend

RSA Insurance, Mercuri Urval

Occupancy rate: 99%

5.595 m²

Prins Boudewijnlaan 45 - 49 2650 Edegem

6.931 m² Occupancy rate: 100% Key tenants: Technicolor, Euromex, Cheops Technology, Nedelko



Aartselaar

Kontichsesteenweg 54 2630 Aartselaar

4.140 m² Occupancy rate: 99% Key tenants: Protime, Schneider Electric Systems Belgium



A selection of prime clients



Office portfolio





pwc

